

# CLM4B-BKW/GKW: PLCC4 1 IN 1 SMD LED



#### **PRODUCT DESCRIPTION**

SMD LEDs is packaged in the industry standard package. These LEDs have high reliability performance and are designed to work under a wide range of environmental conditions.

This high reliability feature makes them ideally suited to be used under

Its wide viewing angle makes these
LEDs ideally suited for channel letter, or .
general backlighting and illumina-tion .
applications. The flat top emitting surface
makes it easy for these LEDs
to mate with light pipes.

illumination application conditions.

#### **FEATURES**

- Size (mm): 3.2 X 2.7
- Color and Typical Dominant
  Wavelength:
  Blue (470nm)
  Green (527nm)
- Luminous Intensity (mcd)
   CLM4B-BKW:(450-900)
   CLM4B-GKW:(2240-4500)
- Lead Free
- RoHS Compliant

#### **APPLICATIONS**

- Channel Letter
- Architectural Lighting



# ABSOLUTE MAXIMUM RATINGS ( $T_A = 25$ °C)

Items	Color	Symbol	Absolute Maximum Rating	Unit
Forward Current	Blue/Green	I <sub>F</sub>	35	mA
Peak Forward Current Note 1	Blue/Green	I <sub>FP</sub>	100	mA
Reverse Voltage	Blue/Green	V <sub>R</sub>	5	V
Dower Discinstian	Blue	P <sub>D</sub>	133	mW
Power Dissipation	Green	$P_{\scriptscriptstyle D}$	129.5	mW
Operation Temperature	Blue/Green	T <sub>opr</sub>	-40 ~ +100	°C
Storage Temperature	Blue/Green	T <sub>stg</sub>	-40 ~ +100	°C
Junction Temperature	Blue/Green	T <sub>J</sub>	110	°C
hunstion / Ambient	Blue	R <sub>THJA</sub>	350	°C/W
Junction/Ambient	Green	R <sub>THJA</sub>	450	°C/W
Limatian/Calday Daint	Blue	R <sub>THJS</sub>	200	°C/W
Junction/Solder Point	Green	R <sub>THJS</sub>	300	°C/W

#### Note:

Pulse width ≤0.1 msec, duty ≤1/10.

# TYPICAL ELECTRICAL & OPTICAL CHARACTERISTICS ( $T_A = 25$ °C)

Characteristics	Color	Symbol	Condition	Unit	Minimum	Typical	Maximum
	Blue	V <sub>F</sub>	I <sub>F</sub> = 30 mA	V		3.1	3.8
Forward Voltage	Green	V <sub>F</sub>	I <sub>F</sub> = 30 mA	V		3.0	3.7
Reverse Current	Blue/Green	I <sub>R</sub>	V <sub>R</sub> = 5 V	μΑ			10
Dominant Wavelength	Blue	$\lambda_{_{\mathrm{D}}}$	I <sub>F</sub> = 30 mA	nm	460	470	475
	Green	$\lambda_{_{D}}$	I <sub>F</sub> = 30 mA	nm	520	527	535
Luminous Intensity	Blue	I <sub>v</sub>	I <sub>F</sub> = 30 mA	mcd	450	650	
	Green	I <sub>v</sub>	I <sub>F</sub> = 30 mA	mcd	2240	3200	

<sup>\*</sup> Continuous reverse voltage can cause LED damage.



## **INTENSITY BIN LIMIT**

	Blue (30 mA) - CLM4B-BK	w	Green (30 mA) - CLM4B-GKW			
Bin Code	Min.(mcd) Max.(mcd)		Bin Code	Min.(mcd)	Max.(mcd)	
Ua	450	560	Xb	2240	2800	
Ub	560	710	Ya	2800	3550	
Va	710	900	Yb	3550	4500	

<sup>\*</sup> Tolerance of measurement of luminous intensity is ±10%

## **COLOR BIN LIMIT**

E	Blue (30 mA) - CLM4B-BK	N	Green (30 mA) - CLM4B-GKW				
Bin Code	ode Min.(nm) Max.(nm)		Bin Code	Min.(nm)	Max.(nm)		
В3	460	465	G7	520	525		
B23	462.5	467.5	G23	522.5	527.5		
B4	465	470	G8	525	530		
B45	467.5	472.5	G45	527.5	532.5		
B5	470	475	G9	530	535		

<sup>\*</sup> Tolerance of measurement of dominant wavelength is ±1 nm



#### **ORDER CODE TABLE**

Color	Kit Number	Luminous Intensity (mcd)		Dominant Wavelength			
	Kit Nullibei	Min.	Max.	Color Bin	Min. (nm)	Color Bin	Max. (nm)
Blue	CLM4B-BKW-CUaVa353	450	900	В3	460	B5	475
Blue	CLM4B-BKW-CUbVa453	560	900	B4	465	B5	475

Color	Kit Number	Luminous Intensity (mcd)		Dominant Wavelength			
	Kit Nullibei	Min.	Max.	Color Bin	Min. (nm)	Color Bin	Max. (nm)
Green	CLM4B-GKW-CXbYb793	2240	4500	G7	520	G9	535
Green	CLM4B-GKW-CYaYb793	2800	4500	G7	520	G9	535

#### Notes:

- The above kit numbers represent order codes that include multiple intensity-bin and color-bin codes. Only one intensity-bin code and one color-bin code will be shipped on each bulk. Single intensity-bin code and single color-bin codes will not be orderable.
- · Please refer to the HB LED Lamp Reliability Test Standards document for reliability test conditions.
- Please refer to the HB LED Lamp Soldering & Handling document for information about how to use this LED product safely.



#### **GRAPHS**

The data below are collected from statistical figures that do not necessarily correspond to the actual parameters of each single LED. Hence, these data will be changed without further notice.

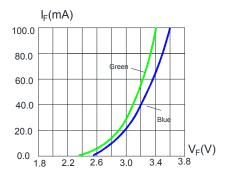


FIG.1 FORWARD CURRENT VS. FORWARD VOLTAGE.

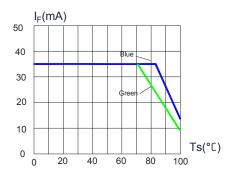


FIG.3 BLUE&GREEN MAXIMUM FORWARD DC CURRENT VS SOLDER TEMPERATURE (Tjmax=110 $^{\circ}$ C)

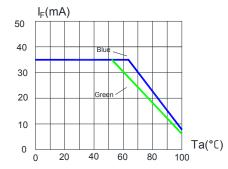


FIG.5 BLUE&GREEN MAXIMUM FORWARD DC CURRENT VS AMBIENT TEMPERATURE (Tjmax=110 $^{\circ}$ C)

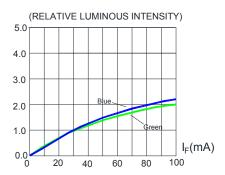


FIG.2 RELATIVE LUMINOUS INTENSITY VS. FORWARD CURRENT

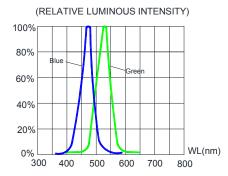


FIG.4 RELATIVE LUMINOUS INTENSITY VS. WAVELENGTH.

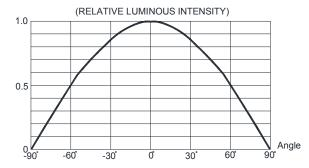
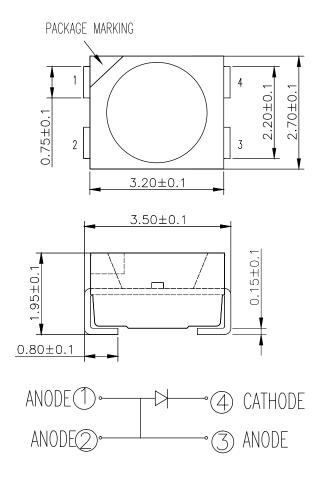


FIG.6 FAR FIELD PATTERN



#### **MECHANICAL DIMENSIONS**

All dimensions are in mm.



#### **NOTES**

#### **RoHS Compliance**

The levels of RoHS restricted materials in this product are below the maximum concentration values (also referred to as the threshold limits) permitted for such substances, or are used in an exempted application, in accordance with EU Directive 2011/65/EC (RoHS2), as implemented January 2, 2013. RoHS Declarations for this product can be obtained from your Cree LED representative or from the Product Ecology section of the Cree LED website.

# **Vision Advisory**

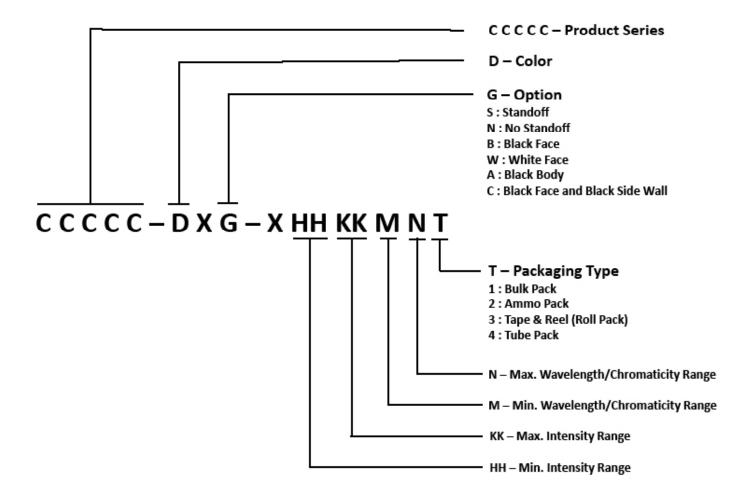
WARNING: Do not look at an exposed lamp in operation. Eye injury can result.



#### **KIT NUMBER SYSTEM**

Cree LED lamps are tested and sorted into performance bins. A bin is specified by ranges of color, forward voltage, and brightness. Sorted LEDs are packaged for shipping in various convenient options.

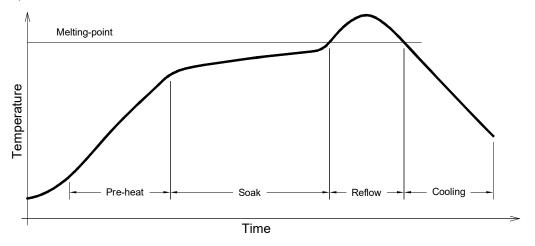
Cree LEDs are sold by order codes in combinations of bins called kits. Order codes are configured in the following manner:



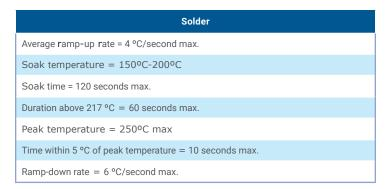


#### **REFLOW SOLDERING**

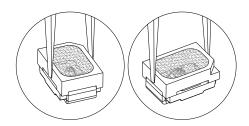
- The CLM4B-BKW/GKW is rated as a MSL 5a product.
- · The recommended floor life out of bag is 24hrs.
- · The temperature profile is as below.



## Use only with CLM4B-BKW/GKW



- The packaging sizes of these SMD products are very small and the resin is still soft after solidification. Users are required to handle with care. Never touch the resin surface of SMD products.
- To avoid damaging the product's surface and interior device, it is recommended to choose a special nozzle to pick up the SMD products during the process of SMT production. If handling is necessary, take special care when picking up these products. The following method is necessary:
- Please refer to the HB LED Lamp Soldering & Handling document for information about how to use this LED product safely.





#### **PACKAGING**

- The LEDs are packed in cardboard boxes after packaging in normal or anti-electrostatic bags.
- · Cardboard boxes will be used to protect the LEDs from mechanical shock during transportation.
- The boxes are not water resistant, and they must be kept away from water and moisture.
- The reel pack is applied in SMD LED.
- Max 2000 pcs per reel.

