

CLM3A-BKW/GKW: PLCC2 1 IN 1 SMD LED



PRODUCT DESCRIPTION

SMD LEDs is packaged in the industry standard package. These LEDs have high reliability performance and are designed to work under a wide range of environmental conditions.

This high reliability feature makes

them ideally suited to be used under

illumination application conditions.

Its wide viewing angle makes these
LEDs ideally suited for channel letter, or .
general backlighting and illumina-tion .
applications. The flat top emitting surface
makes it easy for these LEDs
to mate with light pipes.

FEATURES

- Size (mm): 2.7 X 2.0
- Color and Typical Dominant
 Wavelength:
 Blue (470nm)
 Green (527nm)
- Luminous Intensity (mcd)
 CLM3A-BKW:(355-900)
 CLM3A-GKW:(1120-2240)
- Lead Free
- RoHS Compliant

APPLICATIONS

- Channel Letter
- Architectural Lighting



ABSOLUTE MAXIMUM RATINGS ($T_A = 25$ °C)

Items	Symbol	Absolute Maximum Rating	Unit
		BKW/GKW	
Forward Current	l _F	25	mA
Peak Forward Current Note 1	I _{FP}	100	mA
Reverse Voltage	V_R	5	V
Power Dissipation	$P_{_{D}}$	100	mW
Operation Temperature	T_{opr}	-40 ~ +100	°C
Storage Temperature	T_{stg}	-40 ~ +100	°C
Junction Temperature	$T_{_{\!J}}$	110	°C

Note:

1. Pulse width ≤0.1 msec, duty ≤1/10.

TYPICAL ELECTRICAL & OPTICAL CHARACTERISTICS ($T_A = 25$ °C)

Characteristics	Color	Symbol	Condition	Unit	Minimum	Typical	Maximum
Forward Voltage	BKW/GKW	V_{F}	I _F = 20 mA	V		3.1	4.0
Reverse Current	BKW/GKW	I _R	V _R = 5 V	μA			10
Dominant Wavelength	BKW	$\lambda_{_{D}}$	I _F = 20 mA	nm	465	470	480
Dominant wavelength	GKW	$\lambda_{_{D}}$	I _F = 20 mA	nm	520	527	535
Luminous Intensity	BKW	I_{v}	I _F = 20 mA	mcd	355	500	
Lutililous intensity	GKW	I _v	I _F = 20 mA	mcd	1120	1400	
Junction/Solder Point	BKW	R _{THJS}	I _F = 20 mA	°C/W		350	
Junction/Solder Fount	GKW	R _{THJS}	I _F = 20 mA	°C/W		380	

^{*} Continuous reverse voltage can cause LED damage.



INTENSITY BIN LIMIT

	Blue (20 mA) - CLM3A-BK	W	Green (20 mA) - CLM3A-GKW			
Bin Code	Min.(mcd) Max.(mcd)		Bin Code	Bin Code Min.(mcd)		
Tb	355	450	Wa	1120	1400	
Ua	450	560	Wb	1400	1800	
Ub	560	710	Xa	1800	2240	
Va	710	900				

^{*} Tolerance of measurement of luminous intensity is ±10%

COLOR BIN LIMIT

E	Blue (20 mA) - CLM3A-BK\	N	Green (20 mA) - CLM3A-GKW			
Bin Code	Min.(nm)	Min.(nm) Max.(nm)		Min.(nm)	Max.(nm)	
B4	465	470	G7	520	525	
B5	470	475	G8	525	530	
В6	475	480	G9	530	535	

^{*} Tolerance of measurement of dominant wavelength is ±1 nm



ORDER CODE TABLE

Color	Kit Number	Luminous Intensity (mcd)		Dominant Wavelength			
	Kit Nullipei	Min.	Max.	Color Bin	Min. (nm)	Color Bin	Max. (nm)
Blue	CLM3A-BKW-CTbVa463	355	900	В4	465	В6	480
Blue	CLM3A-BKW-CUaVa453	450	900	B4	465	B5	475

Color	Via Number	Luminous Intensity (mcd)		Dominant Wavelength			
	Kit Number	Min.	Max.	Color Bin	Min. (nm)	Color Bin	Max. (nm)
Green	CLM3A-GKW-CWaXa793	1120	2240	G7	520	G9	535
Green	CLM3A-GKW-CWaXa783	1120	2240	G7	520	G8	530

Notes:

- The above kit numbers represent order codes that include multiple intensity-bin and color-bin codes. Only one intensity-bin code and one color-bin code will be shipped on each bulk. Single intensity-bin code and single color-bin codes will not be orderable.
- · Please refer to the HB LED Lamp Reliability Test Standards document for reliability test conditions.
- · Please refer to the HB LED Lamp Soldering & Handling document for information about how to use this LED product safely.



GRAPHS

The data below are collected from statistical figures that do not necessarily correspond to the actual parameters of each single LED. Hence, these data will be changed without further notice.

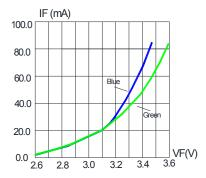


FIG.1 FORWARD CURRENT VS. FORWARD VOLTAGE.

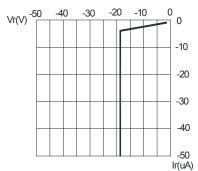


FIG.3 BLUE&GREEN REVERSE CURRENT VS. REVERSE VOLTAGE.

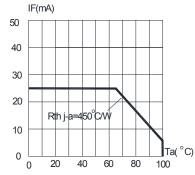


FIG.5 BLUE&GREEN MAXIMUM FORWARD DC CURRENT VS AMBIENT TEMPERATURE (Tjmax=110 $^{\circ}$ C)

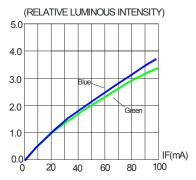


FIG.2 RELATIVE LUMINOUS INTENSITY VS. FORWARD CURRENT

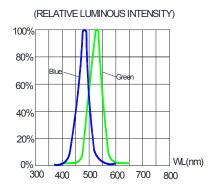


FIG.4 RELATIVE LUMINOUS INTENSITY VS. WAVELENGTH.

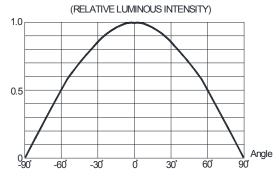
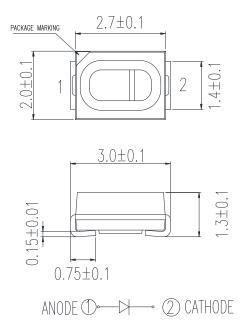


FIG.6 FAR FIELD PATTERN



MECHANICAL DIMENSIONS

All dimensions are in mm.



NOTES

RoHS Compliance

The levels of RoHS restricted materials in this product are below the maximum concentration values (also referred to as the threshold limits) permitted for such substances, or are used in an exempted application, in accordance with EU Directive 2011/65/EC (RoHS2), as implemented January 2, 2013. RoHS Declarations for this product can be obtained from your Cree LED representative or from the Product Ecology section of the Cree LED website.

Vision Advisory

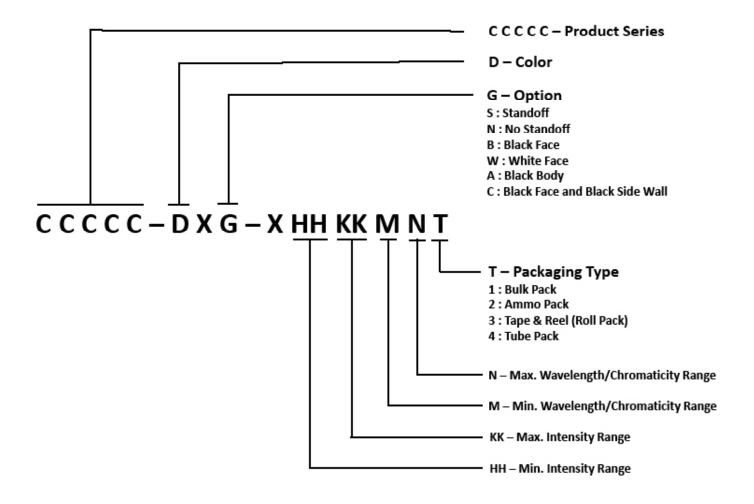
WARNING: Do not look at an exposed lamp in operation. Eye injury can result.



KIT NUMBER SYSTEM

Cree LED lamps are tested and sorted into performance bins. A bin is specified by ranges of color, forward voltage, and brightness. Sorted LEDs are packaged for shipping in various convenient options.

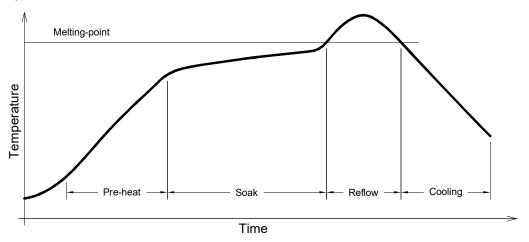
Cree LEDs are sold by order codes in combinations of bins called kits. Order codes are configured in the following manner:



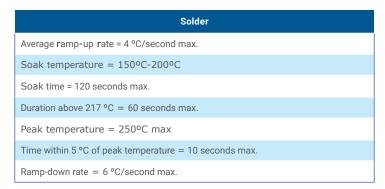


REFLOW SOLDERING

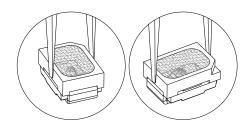
- The CLM3A-BKW/GKW is rated as a MSL 5a product.
- · The recommended floor life out of bag is 24hrs.
- · The temperature profile is as below.



Use only with CLM3A-BKW/GKW



- The packaging sizes of these SMD products are very small and the resin is still soft after solidification. Users are required to handle with care. Never touch the resin surface of SMD products.
- To avoid damaging the product's surface and interior device, it is recommended to choose a special nozzle to pick up the SMD products during the process of SMT production. If handling is necessary, take special care when picking up these products. The following method is necessary:
- · Please refer to the HB LED Lamp Soldering & Handling document for information about how to use this LED product safely.





PACKAGING

- The LEDs are packed in cardboard boxes after packaging in normal or anti-electrostatic bags.
- · Cardboard boxes will be used to protect the LEDs from mechanical shock during transportation.
- The boxes are not water resistant, and they must be kept away from water and moisture.
- The reel pack is applied in SMD LED.
- · Max 3000 pcs per reel.

