

# CLM2D-REC/AEC: PLCC4 Red & Amber SMD LEDs



#### **PRODUCT DESCRIPTION**

SMD LEDs is packaged in the industry • standard package. These LEDs have high reliability performance and are designed to • work under a wide range of environmental conditions. This high reliability feature makes them ideally suited to be used in architectural lighting application conditions

Cree LED has been certified in accordance with ISO/IATF16949.

#### FEATURES

- Size (mm): 3.2 x 2.8
- Color and Typical Dominant Wavelength: Red (619-624nm) Amber (584-596nm)
- Moisture Sensitivity Level: 5a
- Lead Free
- RoHS Compliant
- Untinted Diffused Lens

#### **APPLICATIONS**

- Channel Letter
- Architectural Lighting

Cree LED / 4001 E. Hwy. 54, Suite 2000 / Durham, NC 27709 USA / +1.919.313.5330 / www.cree-led.com

1

# ABSOLUTE MAXIMUM RATINGS (T<sub>A</sub> = 25°C)

Items	Symbol	Absolute Maximum Rating		Unit
		Red	Amber	
Forward Current	l <sub>F</sub>	5	0	mA
Peak Forward Current Note1	I <sub>FP</sub>	20	00	mA
Reverse Voltage	V <sub>R</sub>	5		V
Power Dissipation	P <sub>D</sub>	130		mW
Operation Temperature	T <sub>opr</sub>	-40 ~ +100		°C
Storage Temperature	T <sub>stg</sub>	-40 ~ +100		٥°
Junction Temperature	Tj	110		°C
Junction/Ambient	R <sub>thja</sub>	250		°C/W
Junction/Solder Point	R <sub>THJS</sub>	100		°C/W

#### Note:

1. Pulse width  $\leq 0.1$  msec, duty  $\leq 1/10$ .

# TYPICAL ELECTRICAL & OPTICAL CHARACTERISTICS ( $T_A = 25^{\circ}C$ )

Characteristics	Color	Symbol	Condition	Unit	Minimum	Typical	Maximum	
Ferward \/elters	Red	V <sub>F</sub>	l <sub>F</sub> = 20 mA	V		2.1	2.6	
Forward Voltage	Amber	V <sub>F</sub>	I <sub>F</sub> = 20 mA	V		2.2	2.6	
Reverse Current	Red/Amber	I <sub>R</sub>	V <sub>R</sub> = 5 V	μΑ			10	
Dominant Wavelength	Red	λ <sub>D</sub>	I <sub>F</sub> = 20 mA	nm	619	621	624	
Dominant wavelength	Amber	$\lambda_{D}$	I <sub>F</sub> = 20 mA	nm	584	590	593	
Lumineus Intensity	Red	l <sub>v</sub>	I <sub>F</sub> = 20 mA	mcd	1400	2000		
Luminous Intensity	Amber	I <sub>v</sub>	I <sub>F</sub> = 20 mA	mcd	1400	2200		

\* Continuous reverse voltage can cause LED damage.

## **INTENSITY BIN LIMIT**

	Red (20 mA)		Amber (20 mA)			
Bin Code	Min.(mcd)	Max.(mcd)	Bin Code	Min.(mcd)	Max.(mcd)	
Wb	1400	1800	Wb	1400	1800	
Ха	1800	2240	Ха	1800	2240	
Xb	2240	2800	Xb	2240	2800	
Ya	2800	3550	Ya	2800	3550	

Tolerance of measurement of luminous intensity is ±10%

# **COLOR BIN LIMIT**

\*

Red (20 mA)			Amber (20 mA)			
Bin Code	Min.(nm)	Max.(nm)	Bin Code	Min.(nm)	Max.(nm)	
RB	619	624	A2	584	587	
			A3	587	590	
			A4	590	593	

\* Tolerance of measurement of dominant wavelength is ±1 nm.

## **ORDER CODE TABLE**

Color	Kia Musuka su	Luminous Intensity (mcd)		Dominant Wavelength				Deskara
Color	Kit Number	Min.	Max.	Color Bin	Min.(nm)	Color Bin	Max.(nm)	Package
Ded	CLM2D-REC-CWbYaBB3	1400	3550	RB	619	RB	624	Reel
Red	CLM2D-REC-CXaYaBB3	1800	3550	RB	619	RB	624	Reel
	CLM2D-AEC-CWbYa243	1400	3550	A2	584	A4	593	Reel
Amber	CLM2D-AEC-CWbYa343	1400	3550	A3	587	A4	593	Reel
AIIIDEI	CLM2D-AEC-CXaYa243	1800	3550	A2	584	A4	593	Reel
	CLM2D-AEC-CXaYa343	1800	3550	A3	587	A4	593	Reel

#### Notes:

The above kit numbers represent order codes that include multiple intensity-bin and color-bin codes. Only one intensity-bin code and one color-bin code will be shipped on each bulk. Single intensity-bin code and single color-bin codes will not be orderable.

Please refer to the HB LED Lamp Reliability Test Standards document for reliability test conditions.

Please refer to the HB LED Lamp Soldering & Handling document for information about how to use this LED product safely.

4

## GRAPHS

The data below are collected from statistical figures that do not necessarily correspond to the actual parameters of each single LED. Hence, these data will be changed without further notice.

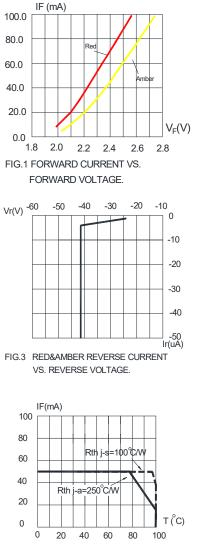
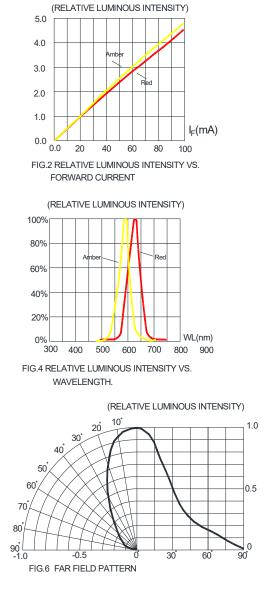


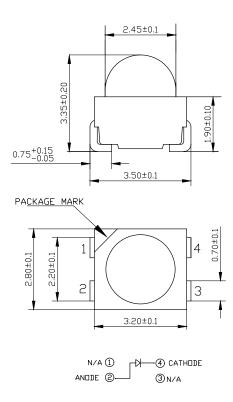
FIG.5 RED&AMBER MAXIMUM FORWARD DC CURRENT VS AMBIENT TEMPERATURE (Tjmax=110°C)





# **MECHANICAL DIMENSIONS**

All dimensions are in mm.



# NOTES

#### **RoHS Compliance**

The levels of RoHS restricted materials in this product are below the maximum concentration values (also referred to as the threshold limits) permitted for such substances, or are used in an exempted application, in accordance with EU Directive 2011/65/EC (RoHS2), as implemented January 2, 2013. RoHS Declarations for this product can be obtained from your Cree LED representative or from the Product Ecology section of the Cree LED website.

#### **Vision Advisory**

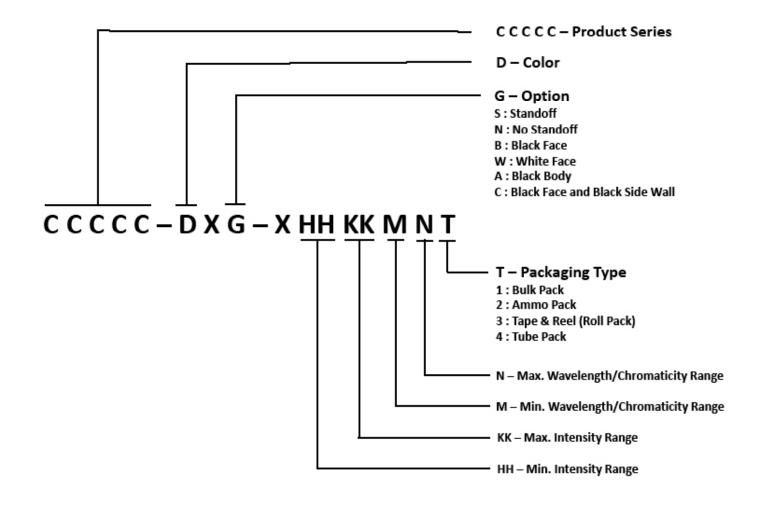
WARNING: Do not look at an exposed lamp in operation. Eye injury can result.

# 

## **KIT NUMBER SYSTEM**

Cree LED lamps are tested and sorted into performance bins. A bin is specified by ranges of color, forward voltage, and brightness. Sorted LEDs are packaged for shipping in various convenient options.

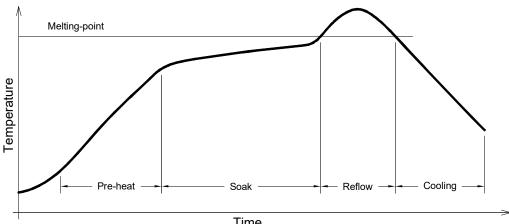
Cree LEDs are sold by order codes in combinations of bins called kits. Order codes are configured in the following manner:



7

#### **REFLOW SOLDERING**

- The CLM2D-REC/AEC is rated as a MSL 5a product. .
- The recommended floor life out of bag is 24hrs. .
- The temperature profile is as below. •

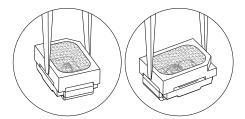




#### Use only with CLM2D-REC/AEC

Solder
Average ramp-up rate = 4 °C/second max.
Soak temperature = 150°C-200°C
Soak time = 120 seconds max.
Duration above 217 °C = 60 seconds max.
Peak temperature = 250°C max
Time within 5 °C of peak temperature = 10 seconds max.
Ramp-down rate = $6 \text{ °C/second max}$ .

- The packaging sizes of these SMD products are very small and the resin is still soft after solidification. Users are required to handle • with care. Never touch the resin surface of SMD products.
- · To avoid damaging the product's surface and interior device, it is recommended to choose a special nozzle to pick up the SMD products during the process of SMT production. If handling is necessary, take special care when picking up these products. The following method is necessary:
- Please refer to the HB LED Lamp Soldering & Handling document for information about how to use this LED product safely. •





# PACKAGING

- · The LEDs are packed in cardboard boxes after packaging in normal or anti-electrostatic bags.
- Cardboard boxes will be used to protect the LEDs from mechanical shock during transportation.
- The boxes are not water resistant, and they must be kept away from water and moisture.
- The reel pack is applied in SMD LED.
- Max 2300 pcs per reel.

