## C5SMF-Rxx,Gxx,Bxx:Screen Master® 5-mm Oval LEDs



#### **PRODUCT DESCRIPTION**

 These oval LEDs are specifically designed •
 for full-color video screens, digital billboards and passenger-information signs. The oval- •
 shaped radiation pattern and high luminous intensity ensure that these devices are excellent for bright sunlight or low power consumption outdoor applications.

These lamps are made with an advanced optical-grade epoxy that offers superior high-temperature and high-moistureresistance performance in outdoor signal and sign applications. The encapsulation resin contains anti-UV material in order to reduce the effects of long-term exposure to direct sunlight.

## FEATURES

- Size (mm): 5
  - Color and Typical Dominant Wavelength: Red (621nm) Green(527nm) Blue(470nm)
  - Luminous Intensity (mcd)
    C5SMF-RJF/RJE: (1100-4180)
    C5SMF-GJF/GJE: (2130-8200)
    C5SMF-BJF/BJE: (550-2130)
  - Lead Free
  - RoHS Compliant

### **APPLICATIONS**

- Electronic Signs & Signals (ESS)
- Full Color Video Screen
- Digital Billboards
- Motorway Signs
- Variable Message Sign (VMS)
- Advertising Signs
- Petrol Signs

Cree LED / 4001 E. Hwy. 54, Suite 2000 / Durham, NC 27709 USA / +1.919.313.5330 / www.cree-led.com

## ABSOLUTE MAXIMUM RATINGS (T<sub>A</sub> = 25°C)

Items	Symbol	Absolute Max	Unit	
		Red	Green and Blue	
Forward Current	I <sub>F</sub>	50 Note1	35	mA
Peak Forward Current Note2	I <sub>FP</sub>	200	100	mA
Reverse Voltage	V <sub>R</sub>	5	5	V
Power Dissipation	P <sub>D</sub>	130	140	mW
Operation Temperature	T <sub>opr</sub>	-40 ~	~ +95	°C
Storage Temperature	T <sub>stg</sub>	-40 ~	+100	°C
Lead Soldering Temperature	T <sub>sol</sub>	(3 m	bulb)	
Electrostatic Discharge Classification (MIL-STD-883E)	ESD	Class 2		

#### Note:

1. For long term performance the drive currents between 10mA and 30mA are recommended. Please contact Cree LED sales representative for more information on recommended drive conditions.

2. Pulse width  $\leq 0.1$  msec, duty  $\leq 1/10$ .

## **TYPICAL ELECTRICAL & OPTICAL CHARACTERISTICS (T**<sub>A</sub> = $25^{\circ}$ C)

Characteristics	Color	Symbol	Condition	Unit	Minimum	Typical	Maximum
	Red	V <sub>F</sub>	l <sub>F</sub> = 20 mA	V		2.1	2.6
Forward Voltage	Blue/Green	V <sub>F</sub>	I <sub>F</sub> = 20 mA	V		3.4	4.0
Reverse Current	Red	I <sub>R</sub>	V <sub>R</sub> = 5 V	μA			100
Reverse Current	Blue/Green	I <sub>R</sub>	V <sub>R</sub> = 5 V	μA			100
	Red	$\lambda_{\rm D}$	I <sub>F</sub> = 20 mA	nm	619	621	624
Dominant Wavelength	Green	$\lambda_{\rm D}$	I <sub>F</sub> = 20 mA	nm	520	527	535
	Blue	$\lambda_{\rm D}$	l <sub>F</sub> = 20 mA	nm	460	470	475
	Red	l <sub>v</sub>	l <sub>F</sub> = 20 mA	mcd	1100	2200	
Luminous Intensity	Green	l <sub>v</sub>	l <sub>F</sub> = 20 mA	mcd	2130	4400	
	Blue	l <sub>v</sub>	I <sub>F</sub> = 20 mA	mcd	550	1100	

\* Continuous reverse voltage can cause LED damage.

## **INTENSITY BIN LIMIT**

	Red (20 mA) - C	5SMF-RJF/RJE		Green (20 mA) - C5SMF-GJF/GJE					
Bin Code	Sub-Bin	Sub-Bin Min.(mcd) Max.(mcd)		Bin Code	Sub-Bin	Min.(mcd)	Max.(mcd)		
	T1	1100	1205		V1	2130	2347		
то	T2	1205	1310	240	V2	2347	2564		
TO	Т3	1310	1415	V0	V3	2564	2781		
	T4	1415	1520		V4	2781	3000		
	U1	1520	1672		W1	3000	3295		
	U2	1672	1824		W2	3295	3590		
UO	U3	1824	1976	WO	W3	3590	3885		
	U4	1976	2130		W4	3885	4180		
	V1	2130	2347		X1	4180	4600		
1/0	V2	2347	2564	VO	X2	4600	5020		
V0	V3	2564	2781	X0	Х3	5020	5440		
	V4	2781	3000		X4	5440	5860		
	W1	3000	3295		Y1	5860	6445		
WO	W2	3295	3590	YO	Y2	6445	7030		
VVU	W3	3590	3885	YU	Y3	7030	7615		
	W4	3885	4180		Y4	7615	8200		

\* Tolerance of measurement of luminous intensity is ±15%



## **INTENSITY BIN LIMIT**

	Bule (20 mA) - C5SMF-BJF/BJE									
Bin Code	Sub-Bin	Min.(mcd)	Max.(mcd)							
	R1	550	605							
50	R2	605	660							
RO	R3	660	715							
	R4	715	770							
	S1	770	852							
SO	S2	852	934							
50	S3	934	1017							
	S4	1017	1100							
	T1	1100	1205							
то	T2	1205	1310							
10	Т3	1310	1415							
	Τ4	1415	1520							
	U1	1520	1672							
UO	U2	1672	1824							
00	U3	1824	1976							
	U4	1976	2130							

\* Tolerance of measurement of luminous intensity is ±15% COLOR BIN LIMIT

Red (20 mA)		Green (20 mA)			Blue (20 mA)			
Bin Code	Min.(nm)	Max.(nm)	Bin Code	Min.(nm)	Max.(nm)	Bin Code	Min.(nm)	Max.(nm)
RB	619	624	G7	520	525	B3	460	465
			G8	525	530	B4	465	470
			G9	530	535	B5	470	475

\* Tolerance of measurement of dominant wavelength is ±1 nm.

## **ORDER CODE TABLE**

#### C5SMF-RJF/RJE

Color	Kit Number	Luminous Intensity (mcd)			Dominant Wavelength				Standoff
COIDI	Kit Nulliber	Min.	Max.	Color Bin	Min. (nm)	Color Bin	Max. (nm)	Package	Standon
Red	C5SMF-RJF-CT0W0BB1	1100	4180	RB	619	RB	624	Bulk	Yes
Red	C5SMF-RJF-CT34QBB1		utive sub-bins: - U4(2130)	RB	619	RB	624	Bulk	Yes
Red	C5SMF-RJF-CU14QBB1	Any 4 consect U1(1520)	utive sub-bins: - V2(2564)	RB	619	RB	624	Bulk	Yes
Red	C5SMF-RJE-CT0W0BB1	1100	4180	RB	619	RB	624	Bulk	No
Red	C5SMF-RJE-CT34QBB1	Any 4 consecutive sub-bins: T3(1310) - U4(2130)		RB	619	RB	624	Bulk	No
Red	C5SMF-RJE-CU14QBB1	Any 4 consect U1(1520)	utive sub-bins: - V2(2564)	RB	619	RB	624	Bulk	No
Red	C5SMF-RJF-CT0W0BB2	1100	4180	RB	619	RB	624	Ammo	Yes
Red	C5SMF-RJF-CT34QBB2		utive sub-bins: - U4(2130)	RB	619	RB	624	Ammo	Yes
Red	C5SMF-RJF-CU14QBB2	Any 4 consect U1(1520)	utive sub-bins: - V2(2564)	RB	619	RB	624	Ammo	Yes
Red	C5SMF-RJE-CT0W0BB2	1100	4180	RB	619	RB	624	Ammo	No
Red	C5SMF-RJE-CT34QBB2	Any 4 consecutive sub-bins: T3(1310) - U4(2130)		RB	619	RB	624	Ammo	No
Red	C5SMF-RJE-CU14QBB2	Any 4 consect U1(1520)	utive sub-bins: - V2(2564)	RB	619	RB	624	Ammo	No

#### Notes:

The above kit numbers represent order codes that include multiple intensity-bin and color-bin codes. Only one intensity-bin code and one color-bin code will be shipped on each reel. single intensity-bin, single color-bin codes will not be orderable.

Please refer to the HB LED Lamp Reliability Test Standards document for reliability test conditions.

Please refer to the HB LED Lamp Soldering & Handling document for information about how to use this LED product safely.

## **ORDER CODE TABLE**

#### C5SMF-GJF/GJE

Color	Kit Number	Luminous Intensity (mcd)			Dominant	Wavelength		Package	Standoff
COIOI	Kit Nulliber	Min.	Max.	Color Bin	in Min. (nm) Color Bin		Max. (nm)	Гаскауе	Standon
Green	C5SMF-GJF-CV0Y0791	2130	8200	G7	520	G9	535	Bulk	Yes
Green	C5SMF-GJF-CW34Q7T1	Any 4 consect W3(3590)		Any 1 c	olor bin from G	7 (520nm) to G	8 (530nm)	Bulk	Yes
Green	C5SMF-GJF-CX14Q7T1	Any 4 consect X1(4180)		Any 1 color bin from G7 (520nm) to G8 (530nm)			8 (530nm)	Bulk	Yes
Green	C5SMF-GJE-CV0Y0791	2130	8200	G7	520	G9	535	Bulk	No
Green	C5SMF-GJE-CW34Q7T1	Any 4 consecutive sub-bins: W3(3590) - X4(5860)		Any 1 color bin from G7 (520nm) to G8 (530nm)				Bulk	No
Green	C5SMF-GJE-CX14Q7T1	Any 4 consect X1(4180)	utive sub-bins: - Y2(7030)	Any 1 c	olor bin from G	7 (520nm) to G	8 (530nm)	Bulk	No
Green	C5SMF-GJF-CV0Y0792	2130	8200	G7	520	G9	535	Ammo	Yes
Green	C5SMF-GJF-CW34Q7T2	Any 4 consect W3(3590)		Any 1 c	olor bin from G	7 (520nm) to G	8 (530nm)	Ammo	Yes
Green	C5SMF-GJF-CX14Q7T2	Any 4 consecutive sub-bins: X1(4180) - Y2(7030)		Any 1 color bin from G7 (520nm) to G8 (530nm)		8 (530nm)	Ammo	Yes	
Green	C5SMF-GJE-CV0Y0792	2130	8200	G7	520	G9	535	Ammo	No
Green	C5SMF-GJE-CW34Q7T2	Any 4 consecutive sub-bins: W3(3590) - X4(5860)		Any 1 color bin from G7 (520nm) to G8 (530nm)			8 (530nm)	Ammo	No
Green	C5SMF-GJE-CX14Q7T2	Any 4 consect X1(4180)	utive sub-bins: - Y2(7030)	Any 1 c	olor bin from G	7 (520nm) to G	8 (530nm)	Ammo	No

#### Notes:

The above kit numbers represent order codes that include multiple intensity-bin and color-bin codes. Only one intensity-bin code and one color-bin code will be shipped on each reel. single intensity-bin, single color-bin codes will not be orderable.

- Please refer to the HB LED Lamp Reliability Test Standards document for reliability test conditions.
- Please refer to the HB LED Lamp Soldering & Handling document for information about how to use this LED product safely.

## **ORDER CODE TABLE**

#### C5SMF-BJF/BJE

Color		Luminous Int	Luminous Intensity (mcd)		Dominant	Deskara	Standoff		
Color	Kit Number	Min.	Max.	Color Bin	Min. (nm)	Color Bin	Max. (nm)	– Package	Standon
Blue	C5SMF-BJF-CR0U0351	550	2130	B3	460	B5	475	Bulk	Yes
Blue	C5SMF-BJF-CR0U0451	550	2130	B4	465	B5	475	Bulk	Yes
Blue	C5SMF-BJF-CT14Q3T1		utive sub-bins: - U2(1824)	Any 1 c	olor bin from B	3 (460nm) to B4	4 (470nm)	Bulk	Yes
Blue	C5SMF-BJF-CT14Q4T1		utive sub-bins: - U2(1824)	Any 1 c	olor bin from B	4 (465nm) to B	5 (475nm)	Bulk	Yes
Blue	C5SMF-BJF-CT34Q3T1		utive sub-bins: - U4(2130)	Any 1 c	olor bin from B	3 (460nm) to B4	4 (470nm)	Bulk	Yes
Blue	C5SMF-BJF-CT34Q4T1		utive sub-bins: - U4(2130)	Any 1 c	olor bin from B	4 (465nm) to B	5 (475nm)	Bulk	Yes
Blue	C5SMF-BJE-CR0U0351	550	2130	B3	460	В5	475	Bulk	No
Blue	C5SMF-BJE-CR0U0451	550	2130	B4	465	B5	475	Bulk	No
Blue	C5SMF-BJE-CT14Q3T1		utive sub-bins: - U2(1824)	Any 1 c	olor bin from B	3 (460nm) to B4	4 (470nm)	Bulk	No
Blue	C5SMF-BJE-CT14Q4T1		utive sub-bins: - U2(1824)	Any 1 color bin from B4 (465nm) to B5 (475nm)			Bulk	No	
Blue	C5SMF-BJE-CT34Q3T1		Any 4 consecutive sub-bins: T3(1310) - U4(2130) Any 1 color bin from B3 (460nm) to B4 (470nm)				Bulk	No	
Blue	C5SMF-BJE-CT34Q4T1		utive sub-bins: - U4(2130)	Any 1 c	olor bin from B	4 (465nm) to B	5 (475nm)	Bulk	No
Blue	C5SMF-BJF-CR0U0352	550	2130	B3	460	B5	475	Ammo	Yes
Blue	C5SMF-BJF-CR0U0452	550	2130	B4	465	B5	475	Ammo	Yes
Blue	C5SMF-BJF-CT14Q3T2		utive sub-bins: - U2(1824)	Any 1 color bin from B3 (460nm) to B4 (470nm)				Ammo	Yes
Blue	C5SMF-BJF-CT14Q4T2		utive sub-bins: - U2(1824)	Any 1 c	olor bin from B	4 (465nm) to B	5 (475nm)	Ammo	Yes
Blue	C5SMF-BJF-CT34Q3T2		utive sub-bins: - U4(2130)	Any 1 c	olor bin from B	3 (460nm) to B4	4 (470nm)	Ammo	Yes
Blue	C5SMF-BJF-CT34Q4T2		utive sub-bins: - U4(2130)	Any 1 c	olor bin from B	4 (465nm) to B	5 (475nm)	Ammo	Yes
Blue	C5SMF-BJE-CR0U0352	550	2130	B3	460	В5	475	Ammo	No
Blue	C5SMF-BJE-CR0U0452	550	2130	B4	465	B5	475	Ammo	No
Blue	C5SMF-BJE-CT14Q3T2	Any 4 consecutive sub-bins: T1(1100) - U2(1824) Any 1 color bin from B3 (460nm) to B4 (470nm)			Ammo	No			
Blue	C5SMF-BJE-CT14Q4T2		utive sub-bins: - U2(1824)	Any 1 color bin from B4 (465nm) to B5 (475nm)			Ammo	No	
Blue	C5SMF-BJE-CT34Q3T2		utive sub-bins: - U4(2130)	Any 1 c	ny 1 color bin from B3 (460nm) to B4 (470nm)			Ammo	No
Blue	C5SMF-BJE-CT34Q4T2		utive sub-bins: - U4(2130)	Any 1 c	olor bin from B	4 (465nm) to B	5 (475nm)	Ammo	No

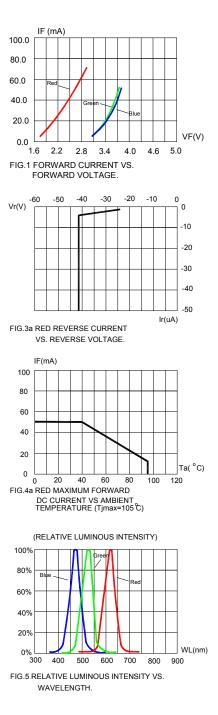
#### Notes:

The above kit numbers represent order codes that include multiple intensity-bin and color-bin codes. Only one intensity-bin code and one color-bin code will be shipped on each reel. single intensity-bin, single color-bin codes will not be orderable.

- Please refer to the HB LED Lamp Reliability Test Standards document for reliability test conditions.
- Please refer to the HB LED Lamp Soldering & Handling document for information about how to use this LED product safely.

## GRAPHS

The data below are collected from statistical figures that do not necessarily correspond to the actual parameters of each single LED. Hence, these data will be changed without further notice.



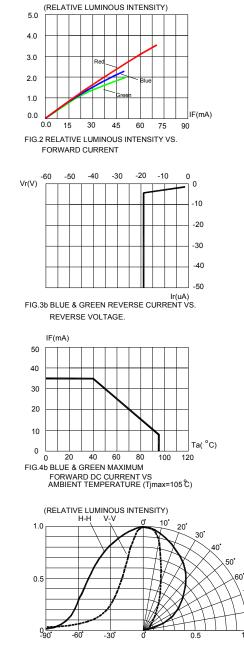
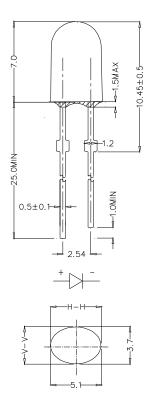


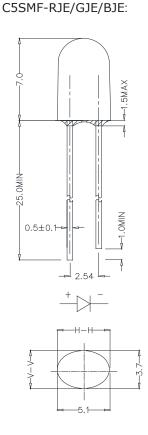
FIG.6 RED & BLUE&GREEN FAR FIELD PATTERN

## **MECHANICAL DIMENSIONS**

All dimensions are in mm. Tolerance is  $\pm 0.25$  mm unless otherwise noted. An epoxy meniscus may extend about 1.5 mm down the leads. Burr around bottom of epoxy may be 0.5 mm max.

### C5SMF-RJF/GJF/BJF:





## NOTES

#### Lead Frame Materials

Ag-plated and Lead-free Solder-plated iron.

### **RoHS Compliance**

The levels of RoHS restricted materials in this product are below the maximum concentration values (also referred to as the threshold limits) permitted for such substances, or are used in an exempted application, in accordance with EU Directive 2011/65/EC (RoHS2), as implemented January 2, 2013. RoHS Declarations for this product can be obtained from your Cree LED representative or from the Product Ecology section of the Cree LED website.

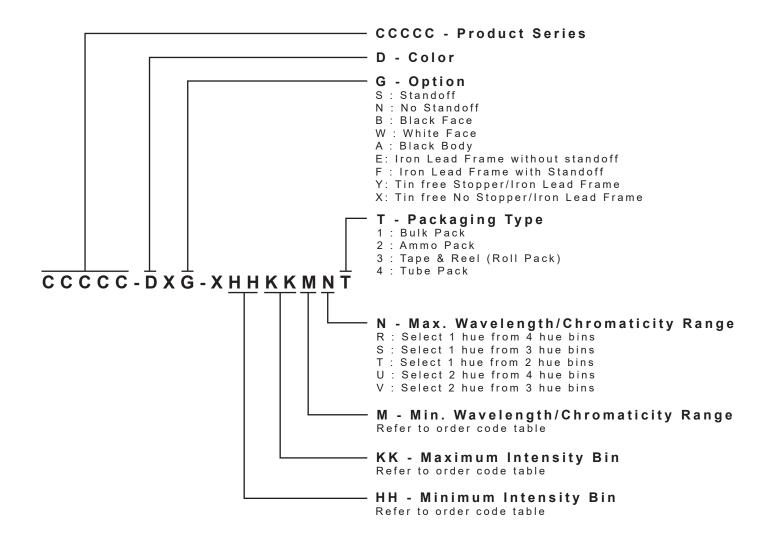
#### **Vision Advisory**

WARNING: Do not look at an exposed lamp in operation. Eye injury can result.

#### **KIT NUMBER SYSTEM**

Cree LED lamps are tested and sorted into performance bins. A bin is specified by ranges of color, forward voltage, and brightness. Sorted LEDs are packaged for shipping in various convenient options.

Cree LEDs are sold by order codes in combinations of bins called kits. Order codes are configured in the following manner:



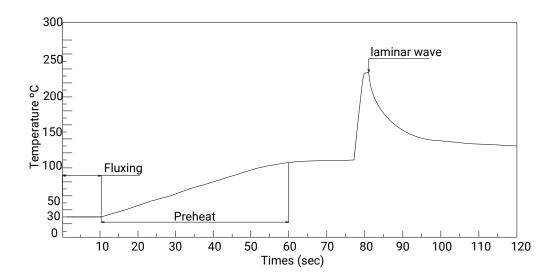
\* Please contact our sales representative for ordering information.

## **SOLDERING GUIDELINES**

The LED soldering specification is shown below(suitable for both leaded solder & lead-free solder):

	Manual Soldering	Solder Dipping				
Soldering iron	35 W max	Preheat	110 °C max			
T	200.00	Preheat time	60 seconds max			
Temperature	300 °C max	Solder-bath temperature	260 °C Max			
Soldering time	3 seconds max	Dipping time	5 seconds max			
Position	Not less than 3 mm from the base of the package.	Position	Not less than 3 mm from the base of the package.			

- Manual soldering onto the PCB is not recommended because soldering time is uncontrollable.
- The recommended wave soldering is as below:



- Do not apply any stress to the LED package, particularly when heated.
- Only bottom preheat is suggested & should not preheat on top in order to reduce thermal stress experienced by the LEDs.
- The LEDs must not be re used once they have been extracted from PCB.
- After soldering the LEDs, the package should be protected from mechanical shock or vibration until the LEDs have reached 40 °C or below.
- Precautions must be taken as mechanical stress on the LEDs may be caused by PCB warpage or from the clinching and cutting of the LED leads.
- When it is necessary to clam the LEDs during soldering, it is important to ensure no mechanical stress is exerted on the LEDs.
- Cut the LED lead at normal room temperature. Lead cutting at high temperature may cause failure of the LEDs.
- Please refer to the HB LED Lamp Soldering & Handling document for information about how to use this LED product safely.

## PACKAGING

- · The LEDs are packed in cardboard boxes after packaging in normal or anti-electrostatic bags.
- · Cardboard boxes will be used to protect the LEDs from mechanical shock during transportation.
- The boxes are not water resistant, and they must be kept away from water and moisture.
- Max 500 pcs per bulk and Max 2500 pcs per ammo.

#### Bulk Pack Packaging Type:

### Ammo Pack Packaging Type:

